Panasonic ideas for life

Lamp Spot Type UV CURING SYSTEM

Aicure UP50

Energy-Efficient and Stable UV Irradiation Performance



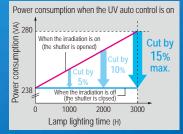
Featuring an energy-efficient mode, which cuts the power consumption by a maximum of 15% while the irradiation is off, and a high-accuracy auto-tuning function



High-efficiency UV irradiation

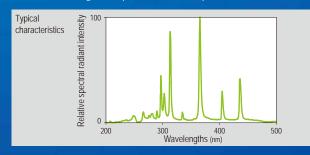
Eco mode reduces power consumption.

The Eco mode cuts the standby power consumption by a maximum of 15% while the irradiation is off (the shutter is closed), contributing to the running costs (electricity charge). Compatible with a wide range of power supply voltages from 100 to 240 V AC for worldwide use.



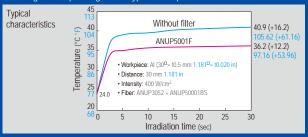
Surface tackiness can be quickly eliminated.

The development and adoption of our unique special mirror that allows for the effective irradiation with short wavelengths enables the quick elimination of surface stickiness caused during curing. The irradiation time can also be reduced, decreasing the temperature rise of workpieces.



ANUP5001F heat ray cut filter prevents temperature rises in the irradiation unit.

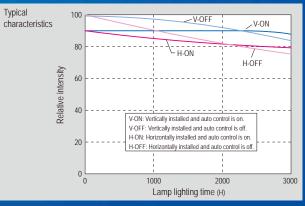
The use of the filter is recommended especially for heat-sensitive workpieces. You can reduce temperature rises in the irradiation unit by attaching a heat reflecting filter depending on the type of workpiece.



Stable UV irradiation performance

UV auto control function automatically compensates for the UV intensity

This function increases the electrical power applied to the lamp according to the total irradiation time of the lamp to compensate for the UV intensity decrease, maintaining stable UV irradiation until the end of the lamp life.



Significantly higher reliability for bonding and fixing Slim UV sensor (optional)

Panasonic's original

UP50

The UV sensor for measuring irradiation intensity enables auto-turning in high-accuracy.



The UV intensity can be relative measured* at the actual position by using the slim UV sensor. It can also automatically adjust the UV intensity to the preset level. Since the sensor only has 5 mm (0.2 in) thickness, which is similar to the workpiece, the intensity measurement is possible without removing the system from the production line, facilitating

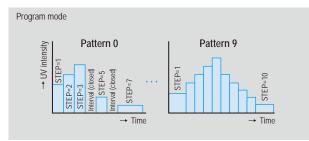
high-accuracy setting and in-line condition optimization. The UV intensity can be checked and adjusted at real time, enhancing the bonding and fixing reliability.

* UV intensity can be measured as a relative value

Stable UV irradiation performance

Programmable irradiation function

This function prevents curing distortion and enables high-quality precision bonding.



The irradiation can be programmed to controls the irradiation power and time depending on the resin and curing appication, supporting high-quality and high-precision bonding with minimum cure shrinkage. In addition to the simple irradiation mode which irradiation is continuously performed at a constant intensity, up to 10 steps 10 patterns can be set. This includes the step-up mode which the intensity is changed over time and the interval mode which irradiation is performed at specified intervals.

Digital setting allows for consistency of set values from operator to operator.

The irradiation power can be finely set in the range of 0 to 100% in increments of 0.5%. The actual UV irradiation intensity is approximately proportional to the displayed value, making the setting work easier and more accurate.

Interchangeability with ANUP5204

The wavelength distribution (typical characteristics) of UP50 is identical to ANUP5204, our existing model. The replacement lamp, the ANUPS204, is also the same as that for the ANUP5204.

Specifications

Aicure Product No.		ANUP50				
Power supply		90 to 264 V AC 50/60 Hz 280 V A				
Lamp Product No.		ANUPS204				
		200 W mercury xenon lamp, preset quickly-attachable type				
Lamp		* Average life of 3,000 hours: Ratio to the initial UV intensity 80% or higher in a vertical position, 70% or higher in a horizontal position (when the auto control function is off)				
		* Guaranteed life: 2,000 hours				

Easy to install

Can be placed either vertically or horizontally.

The unit can be placed in either a vertical position that makes the footprint smaller or a horizontal position that allows stacking other units.



. .

Long life, quickly-attachable lamp

The average lamp life is 3,000 hours (guaranteed life: 2,000 hours*). The lamp can be easily replaced with a single operation and does not require an optical axis adjustment.

* Ratio to the initial UV intensity -- 80% or higher in vertical placement, 70% or higher in horizontal placement



Two lens unit models for short and long range converging

The two lens unit models, one for short range and the other for long range converging, cover a variety of applications and work pieces.



Please refer to page 5 for the UV intensity distribution data

UV irradiation		UV intensity adjustment by digital setting (0 to 100%, in increments of 0.5%)			
		UV auto control			
		Programmable irradiation (10 steps in each of 10 patterns)			
		External signal control: Turning the lamp on/off, manual opening/closing of the shutter, starting programmed pattern irradiation, starting timer-controlled irradiation, and executing calibration			
Shutter		Electronically-controlled shutter using manual or timer-controlled operation			
Setting		Digital setting using membrane switches			
	Input	Opening/closing the shutter (timer/manual), lighting the lamp			
External signal	Output	Lighting the lamp, stabilizing the lamp light, opening the shutter, outputting error signals, and indicating the lamp life			
Dimensions		165 × 201 × 325 mm 6.496 × 7.913 × 12.795 in (Excluding protruding sections)			
Weight		8 kg approx.			

Please refer to page 4 for the light guide fiber units and other optional parts.

Options

Light guide fiber units

Number of branches	1	2	3	4
Shape) E		
Bundle diameter: 3.5 mm 0.138 in (light outlet end)	ANUP5031	ANUP5032	ANUP5033	ANUP5034
Bundle diameter: 5 mm 0.197 in (light outlet end)	ANUP5051	ANUP5052	ANUP5053	ANUP5054
Bundle diameter: 8 mm 0.315 in (light outlet end)	ANUP5081			

Others

Product name	Specifications	Product No.		
Land	Short range converging lens	ANUP5001AS		
Lens*	Long range converging lens	ANUP5001BS		
Heat ray cut filter	Reflection type ANUP5001F			
Goggles	UV protective goggles	ANUP5001SG		
Lamp	For ANUP50	ANUPS204		
Lamp lead wire	For ANUP50	ANUPS50H2		
UV sensor	Slim type (Thickness: 5 mm 0.197 in)	ANUJ3800		
UV sensor extension cable	Length: 10 m 32.808 ft	ANUJ38110		
UV SENSOR EXTENSION CADIE	Length: 2 m 6.562 ft	ANUJ38102		

* Please consult us separately for the lens for the ø8 mm $\emptyset 0.315$ in fiber unit.

Available for worldwide use

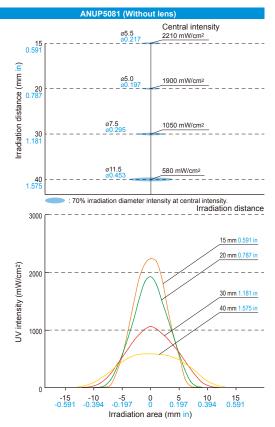
We have local sales companies to support the expansion of customers' global operations. Please visit our website to see our worldwide sales network.

http://panasonic-denko.co.jp/ac/e/salesnetwork/index.jsp



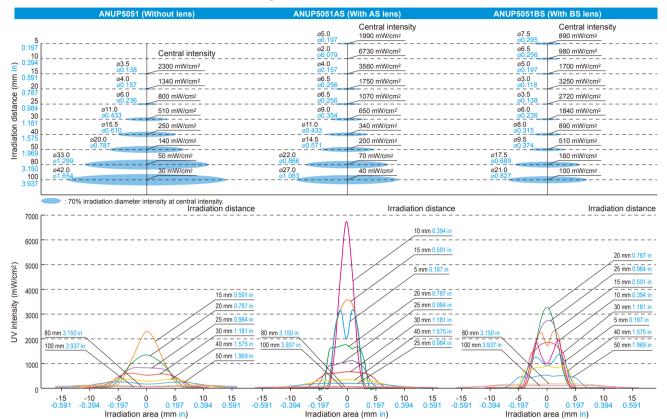
Intensity Profiles (Typical examples)

Bundle diameter: 8 mm 0.315 in, Straight



[Rough guide of the relationship between the number of fiber unit branches and the UV intensity ratio] (Irradiation distance: 15 mm 0.591 in, ø1 mm ø0.039 in sensor)

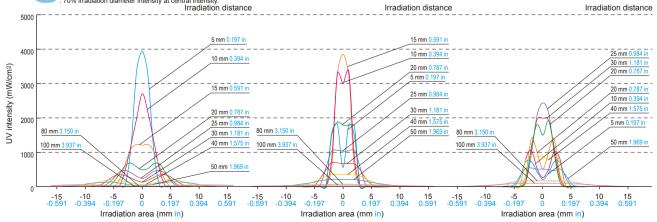
	,			
UV intensity ratio				
Without lens	With lens			
100%	100%			
75%	65%			
55%	53%			
50%	45%			
100%	100%			
80%	75%			
62%	60%			
57%	50%			
	Without lens 100% 75% 55% 50% 100% 80% 62%			



Bundle diameter: 5 mm 0.197 in, Straight

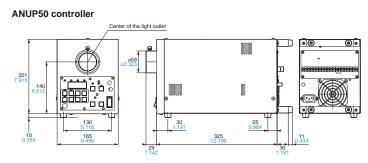
Bundle diameter: 3.5 mm 0.138 in, Straight

	ANUP5031 (W	/ithout lens)	ANUP5031AS	(With AS lens)	ANUP5031BS (With BS lens)		
5	ø4.5 ø0.177	Central intensity 3990 mW/cm ²	ø5.5 ø0.217	Central intensity 570 mW/cm ²	ø8.5 ø0.335	Central intensity 220 mW/cm ²	
0.197 10	ø2.5 ø0.098	2730 mW/cm ²	ø3.0 ø0.118	3040 mW/cm2	ø7.0 ø0.276	270 mW/cm ²	
0.394	ø5.0 ø0.197	1220 mW/cm ²	ø2.5 ø0.098	3900 mW/cm2	ø7.0 ø0.276	510 mW/cm ²	
.⊑ 0.591 ⊑ 20	ø8.5 ø0.335	480 mW/cm ²	ø4.5 ø0.177	1820 mW/cm ²	ø4.0 ø0.157	1520 mW/cm ²	
E 0.787	ø10.5 ø0.413	230 mW/cm ²	ø5.5 ø0.217	1050 mW/cm ²	ø4.0 ø0.157	2470 mW/cm ²	
0.984 30	ø13.0 ø0.512	140 mW/cm ²	ø6.0 ø0.236	690 mW/cm ²	ø3.5 ø0.138	2020 mW/cm ²	
sip 1.181	ø18.0 ø0.709	60 mW/cm ²	ø7.5 ø0.295	360 mW/cm ²	ø6.5 ø0.256	900 mW/cm ²	
	ø22.5 ø0.886	30 mW/cm ²	ø9.0 ø0.354	220 mW/cm ²	ø7.5 ø0.295	520 mW/cm ²	
· 5 1.969	ø36.5 ø1.437	10 mW/cm ²	ø13.0 ø0.512	80 mW/cm ²	ø11.5 ø0.453	170 mW/cm ²	
3.150	ø44.0 ø1.732	10 mW/cm ²	ø15.0 ø0.591	50 mW/cm ²	ø14.0 ø0.551	100 mW/cm ²	
3.937							
	70% irradiation diameter interview.	ansity at central intensity					

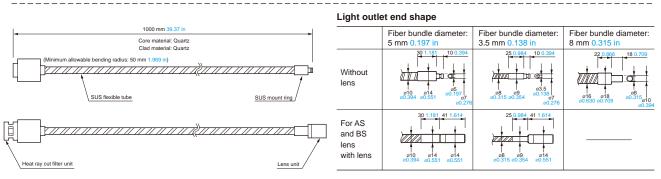


Dimensions (Unit: mm in) Excluding the protruding sections

ANUP50



Light guide fiber units



Product No. List

Lamp Spot Type

	Product name		UV lamp UV irradia		V irradiation	Allowal	ble number of fiber branch	es Power supply	Product No.
Controller	ANUP50 controller		200 W Mercury xenon lamp			1 to 4 branches		90 to 264 V AC 50/60 Hz 280 V A	ANUP50
	Bundle diameter	Number of branc	hes Produc	t No.			Product name	Specifications	Product No.
		1 branch	ANUP	5031		Lens *		Short range converging len	s ANUP5001AS
	Ø3.5 mm Ø0.138 in	2 branches	ANUP	5032				ong range converging len	ANUP5001BS
		3 branches	ANUP	ANUP5033 Accesso ANUP5034 ANUP5051			Heat ray cut filter	Reflection type	ANUP5001F
Light guide		4 branches	ANUP				Goggles	UV protective goggles	ANUP5001SG
fiber units	Ø5 mm Ø0.197 in	1 branch	ANUP			Lamp		For ANUP50	ANUPS204
		2 branches	ANUP5052				Lamp lead wire	For ANUP50	ANUPS50H2
	20 mm 20.197 m	3 branches	ANUP5053		* Please consult us separately for the lens for the ø8 mm ø0.315 in fiber unit.				er unit.
		4 branches	ANUP	5054					
	ø8 mm ø0.315 in	1 branch	ANUP	5081					

Please contact

Panasonic Electric Works SUNX Co., Ltd.

2431-1 Ushiyama-cho, Kasugai-shi, Aichi, 486-0901, Japan ■Telephone: +81-568-33-7211 ■Facsimile: +81-568-33-2631 Overseas Marketing Department ■Telephone: +81-568-33-7861 ■Facsimile: +81-568-33-8591

panasonic-electric-works.net/sunx



All Rights Reserved ©Panasonic Electric Works SUNX Co., Ltd. 2011